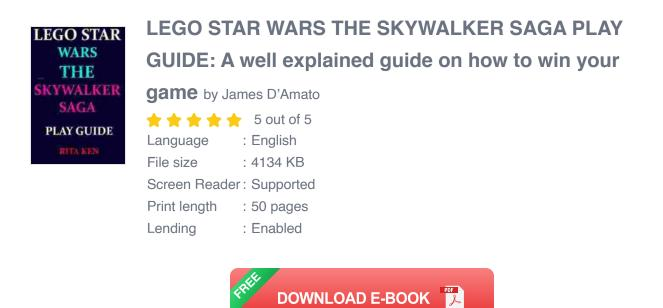
LEGO Star Wars: The Skywalker Saga - The Ultimate Play Guide

LEGO Star Wars: The Skywalker Saga is the latest installment in the popular LEGO Star Wars franchise. The game spans all nine films in the Skywalker saga, from The Phantom Menace to The Rise of Skywalker. It features over 300 playable characters, 100 vehicles, and 20 planets to explore.

This guide will provide you with everything you need to know to get the most out of LEGO Star Wars: The Skywalker Saga. We'll cover gameplay tips, character unlocks, and more.

Here are a few tips to help you get started in LEGO Star Wars: The Skywalker Saga:



 Explore your surroundings. There are many hidden secrets and collectibles to find in each level. Be sure to explore every nook and cranny.

- Use your Force powers wisely. The Force can be used to solve puzzles, defeat enemies, and more. Experiment with different Force powers to find the ones that work best for you.
- Team up with friends. LEGO Star Wars: The Skywalker Saga can be played cooperatively with up to two friends. This can make the game even more fun and challenging.
- Don't be afraid to experiment. There are many different ways to play LEGO Star Wars: The Skywalker Saga. Experiment with different characters, vehicles, and strategies to find the ones that you enjoy the most.

There are over 300 playable characters in LEGO Star Wars: The Skywalker Saga. Here are a few tips on how to unlock some of the most popular characters:

- Luke Skywalker: Luke is unlocked by completing the first level of the game.
- Darth Vader: Darth Vader is unlocked by completing the second level of the game.
- **Yoda:** Yoda is unlocked by completing the third level of the game.
- Obi-Wan Kenobi: Obi-Wan Kenobi is unlocked by completing the fourth level of the game.
- Anakin Skywalker: Anakin Skywalker is unlocked by completing the fifth level of the game.

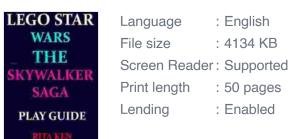
There are many more characters to unlock in the game. You can find a complete list of characters in the game's menu.

The following is a walkthrough of the first level of LEGO Star Wars: The Skywalker Saga:


- 1. **Start the level.** The level begins on the planet Tatooine. You will be playing as Luke Skywalker.
- 2. Follow the path. The path will lead you to a group of Stormtroopers.
- 3. **Defeat the Stormtroopers.** Use your lightsaber to defeat the Stormtroopers.
- 4. Continue following the path. The path will lead you to a cave.
- 5. Enter the cave. The cave is home to a group of Tusken Raiders.
- 6. **Defeat the Tusken Raiders.** Use your lightsaber to defeat the Tusken Raiders.
- 7. **Find the hidden treasure.** The hidden treasure is located in the back of the cave.
- 8. Return to the path. The path will lead you to the end of the level.

LEGO Star Wars: The Skywalker Saga is a fun and challenging game that can be enjoyed by players of all ages. This guide will help you get the most out of the game. So what are you waiting for? Start playing today!

> LEGO STAR WARS THE SKYWALKER SAGA PLAY GUIDE: A well explained guide on how to win your game by James D'Amato







Mystic Legend and His Epic Crusade Into the New World: A Comprehensive Exploration

The story of Mystic Legend is a tale of adventure, discovery, and the clash of cultures. It is a story that has been passed down through generations, and it is...



The Wandering Fire: A Captivating Fantasy Epic in the Fionavar Tapestry

: A Realm of Enchantment and Adventure Welcome to the enigmatic realm of Fionavar, a world where ancient magic, heroic quests, and the battle between good and evil intertwine....