
# Reading Vocabulary Flash Cards: A Comprehensive Guide for Naturalization Test Success

The naturalization test is a crucial milestone for aspiring U.S. citizens, and mastering its vocabulary is essential. Reading vocabulary flash cards provide an effective method to enhance your comprehension and expand your lexicon. This comprehensive guide will delve into the benefits of using flash cards, provide detailed instructions for creating your own, and offer strategies for optimizing your study sessions.

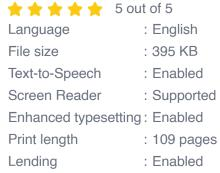
#### **Benefits of Reading Vocabulary Flash Cards**

1. **Enhanced Memory Retention**: Flash cards employ active recall, a process that strengthens neural connections and improves long-term memory. By actively retrieving information from your mind, you strengthen the pathways that encode vocabulary in your brain.



### Reading Vocabulary Flash Cards for the Naturalization

## Test





- 2. **Increased Comprehension**: Reading vocabulary flash cards helps you understand the meaning of words in context. By repeatedly associating a word with its definition or an example sentence, you develop a deeper understanding of its usage and nuances.
- 3. **Improved Concentration**: The focused nature of flash card study promotes concentration and reduces distractions. By immersing yourself in the task of learning new words, you train your mind to stay attentive and block out external noise.
- 4. **Convenience and Flexibility**: Flash cards are portable and can be studied anywhere, making them a convenient and flexible tool for busy individuals. You can review vocabulary during your commute, during breaks at work, or while waiting in line.
- 5. **Self-Assessment Tool**: Flash cards provide an opportunity for self-assessment. By testing yourself on the vocabulary, you can identify areas where you need more practice and adjust your study plan accordingly.

#### **Creating Your Own Flash Cards**

#### **Materials**

\* Index cards or a digital flash card app \* Markers or a pen \* Naturalization Test study materials

#### Instructions

1. **Gather Vocabulary**: Identify the vocabulary words from your naturalization test study materials that you need to focus on. Consider words that are unfamiliar, confusing, or have multiple meanings.

- 2. **Define the Words**: Find the definitions or explanations of the vocabulary words in your study materials, a dictionary, or online resources. Write down the definitions on one side of the flash card.
- 3. **Include Examples**: For better comprehension, try to include an example sentence or brief explanation of how the word is used in context. This will help you understand the practical application of the vocabulary.
- 4. **Categorize the Cards**: If you have a large number of vocabulary words to learn, consider categorizing them by topic or difficulty level. This will help you organize your study sessions and track your progress.
- 5. **Design the Cards**: Use different colors, fonts, or images on the front and back of the flash cards to make them visually appealing and memorable. Consider adding a hint or mnemonic device on the back to help you recall the word.

#### **Optimizing Your Study Sessions**

- 1. **Set Realistic Goals**: Break down the vocabulary into manageable chunks and set realistic study goals for each session. Aim to learn a few new words each day or week to avoid overwhelming yourself.
- 2. **Active Recall**: Don't just read the flash cards passively. Actively try to recall the definition or example sentence without looking at the back. This will strengthen your memory retention.
- 3. **Spaced Repetition**: Review the flash cards at increasing intervals. Start with a short interval (e.g., 10 minutes) and gradually increase the time

between reviews (e.g., 1 hour, 1 day, 1 week). This helps to reinforce your

learning over time.

4. **Use Multiple Senses**: Engage different senses while studying flash

cards. Say the words out loud, write them down, or use gestures to help

you remember them. This multisensory approach improves comprehension

and retention.

5. Review Regularly: Consistency is key. Schedule regular review

sessions to reinforce the vocabulary you've learned. Even a few minutes of

review each day can make a significant difference.

**Sample Flash Cards** 

Front: **Revoke** 

Back: Definition: To cancel or take back something previously granted

Example: The government can revoke your citizenship if you commit

certain crimes.

Front: **Discriminate** 

Back: Definition: To treat someone unfairly based on their race, religion, or

other protected characteristic Example: It is illegal to discriminate against


someone in housing or employment.

Front: **Amend** 

Back: Definition: To change or add to a law or document Example: The

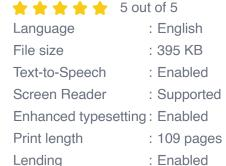
Constitution has been amended 27 times.

Reading vocabulary flash cards is an effective and engaging way to prepare for the naturalization test. By following the steps outlined in this guide, you can create your own personalized flash card deck and optimize your study sessions for maximum success. Remember to be consistent, active, and creative in your approach, and the vocabulary you learn will not only help you pass the test but also enhance your overall language proficiency and comprehension.




### Reading Vocabulary Flash Cards for the Naturalization

#### Test







# Mystic Legend and His Epic Crusade Into the New World: A Comprehensive Exploration

The story of Mystic Legend is a tale of adventure, discovery, and the clash of cultures. It is a story that has been passed down through generations, and it is...



# The Wandering Fire: A Captivating Fantasy Epic in the Fionavar Tapestry

: A Realm of Enchantment and Adventure Welcome to the enigmatic realm of Fionavar, a world where ancient magic, heroic quests, and the battle between good and evil intertwine....